

GILBERT SUSPENSION

D81401

GENERAL

Series: Gilbert Brand: Panzeri Division: Design

Mounting Type: Suspension Mounting Location: Ceiling Subcategory: Pendant **PHYSICAL** Shape: Sphere Diameter (mm): 450 Diameter (in): 17 1/16 Height (mm): 330 Height (in): 13 Max. Overall Height (mm): 2330 Max. Overall Height (in): 91 3/4 Light Distribution: Omnidirectional Weight (kg): 5.3 Weight (lbs): 11.7 Diffuser: Matt White Blown Glass Fixture Finish: WHI Fixture Material: Glass Cable Details: 2000mm / 78 5/8" long steel suspension cable 2000mm / 78 5/8" double power cable in clear

ELECTRICAL Input Wattage Range: 20 - 29 W Lamp Type: LED Input Wattage (W): 27.4 Total Output Wattage (W): 23.8 Dimming: Tri-Mode (Non-Dimming and Phase Dimming (120Vac only) and 0-10V Dimming) Driver Included: Yes Driver Location: Integrated Driver Type: Constant Current - Universal

Driver Class: Class 2 Input Voltage (V): 120 - 277

Constant Current (MA): 700


Delivered Lumen Range: 2000 - 2999 lm Number of LEDs: 1 Color Temperature (°K): 3000 Max. Delivered Lumen (lm): 2762 Nominal Lumen (lm): 3250 CRI: >80 CRI Efficiency (%): 84.985 Efficacy (lm/w): 102.3

OPTICAL

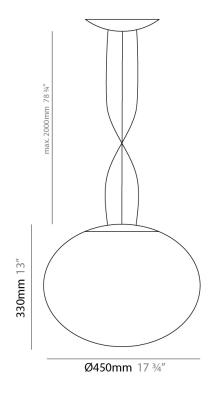
RATINGS AND CERTIFICATIONS

Lamp Life (hrs): 50000

Certified By: CSA Certified to UL and CSA Standards IP rating: IP20











GILBERT SUSPENSION

D81431

GENERAL

Series: Gilbert Brand: Panzeri Division: Design

Mounting Type: Suspension Mounting Location: Ceiling Subcategory: Pendant **PHYSICAL** Shape: Sphere Diameter (mm): 220 Diameter (in): 8 11/16 Height (mm): 140 Height (in): $5\frac{1}{2}$ Max. Overall Height (mm): 2140 Max. Overall Height (in): 84 1/4 Light Distribution: Omnidirectional Weight (kg): 1.127 Weight (lbs): 2.484 Diffuser: Matt White Blown Glass Fixture Finish: WHI Fixture Material: Glass / Aluminum **ELECTRICAL** Input Wattage Range: 10 - 19 W


Lamp Type: LED Input Wattage (W): 11 Total Output Wattage (W): 9.5 Dimming: Non-Dimming / Phase Dimming (120Vac only) / 0-10V Dimming Driver Included: Yes Driver Location: Integrated Driver Type: Constant Current - 120 / 277Vac Driver Class: Class 2

Input Voltage (V): 120 - 277 Constant Current (MA): 350 Color Temperature (°K): 3000 Max. Delivered Lumen (lm): 996 CRI: >80 CRI Efficiency (%): 80.323 Efficacy (lm/w): 90.55 Lamp Life (hrs): 50000


OPTICAL

RATINGS AND CERTIFICATIONS

Certified By: CSA Certified to UL and CSA Standards IP rating: IP20









LEGEND

<u></u>	floor-mounted	¥	pivotable	*	special LED (upon request) RGB, RGBW, tunable, gold+, meat+, art+, fashion+
7	wall and ceiling: recessed and surface mounted	J	rotating	0	warm dim / natural dimming LED
\uparrow	ceiling-mounted and wall-mounted	æ	illuminate tilted	0	rechargeable battery powered
\rightarrow	wall-mounted	T	color of suspension cable	<u></u>	fixture with natural vivid LED (upon request)
Y	omni-directional light distribution	↓	length of suspension cable	CRI	color rendering index
	direct light distribution		reflector degree selection	(K)	color temperature
X	direct/indirect light distribution	S	super spot	LM	lumen (luminous flux)
Y	indirect light distribution	*	lens	₩	efficacy (lumens per watt)
	asymmetric light distribution	8	lens pack	UGR	Unified Glare Rating (UGR) range from 5-40
	aura light distribution	0	shine ring	*	marine grade (AISI 316 stainless steel)
R	round wall or ceiling cut-out	0	integrated shine ring with diffuser	30	walk on
\Box	square wall or ceiling cut-out		free individual colors 01-29	②	drive on
4	the supplied jig specifies the cutout dimensions	Ċ	individual colors: 00 (free of charge), 01-25 (extra charge)	DSC	Dark Sky Compliance
d *.*	minimum distance (meters) lamp - object	•	luminaire part to be colored (F1)	Ġ	Americans with Disabilities Act (less than 4" off the wall located between 27"-84" from floor)
$\hat{\pm}$	recessed depth		luminaire part to be colored (F2)		lamp protected against explosion
<u></u>	ceiling thickness in mm		luminaire part to be colored (F3)		blown glass using traditional methods by master glass blower
1	ceiling thickness selection		luminaire part to be colored (F4)	♦ ®	acoustic material
	dimmable DP (phase), DV (0-10V), DD (dali), DS (step-dim)		luminaire part to be colored (F5)		protection class I, protection insulation
	included or excluded LED driver/transformer/ control gear		color of 3-circuit adaptor		protection class II, protection insulation
४	separately switchable	\odot	indirect diffuser		ETL Certified to UL and CSA Standards
9	sensor	0	direct diffuser	c∰.	UL Certified to UL and CSA Standards
	remote control	\oplus	ball-proof (upon request)	(1)	CSA Certified to UL and CSA Standards
9	available upon request	0	accessory	Z	Certified for North American Standards

IP RATING

IP20	protected against ingress of solid bodies greater than 12.5mm (finger)		
IP33	protected against ingress of solid bodies greater than 2.5mm protected against sprays of water up to 60 degrees from the vertical (rain)		
IP40	protected against ingress of solid bodies greater than 1mm (wire) no protection against the ingress of moisture		
IP43	protected against ingress of solid bodies greater than 1mm (wire) protected against sprays of water up to 60 degrees from the vertical (rain)		
IP44	protected against ingress of solid bodies greater than 1mm (wire) protected against water splashed from all directions		
IP54	protected against limited ingress of dust (wet rooms/covered outdoor areas) protected against water splashed from all directions		
IP65	protected against ingress of dust protected against jets of water		
IP66	protected against ingress of dust protected against powerful jets of water or heavy seas		
IP67	protected against ingress of dust protected against immersion of water between 15cm - 1m for 30 minutes		
IP68	protected against ingress of dust protected against immersion of water under pressure for long periods		

IK RATING

protected against 0.14 joules impact (equivalent to 0.25kg mass dropped from 56mm above the surface)
protected against 0.2 joules impact (equivalent to 0.25kg mass dropped from 80mm above the surface)
protected against 0.35 joules impact (equivalent to 0.25kg mass dropped from 140mm above the surface)
protected against 0.5 joules impact (equivalent to 0.25kg mass dropped from 200mm above the surface)
protected against 0.7 joules impact (equivalent to 0.25kg mass dropped from 280mm above the surface)
protected against 1 joules impact (equivalent to 0.25kg mass dropped from 400mm above the surface)
protected against 2 joules impact (equivalent to 0.5kg mass dropped from 400mm above the surface) $$
protected against 5 joules impact (equivalent to 1.7kg mass dropped from 300mm above the surface)
protected against 10 joules impact (equivalent to 5.0kg mass dropped from 200mm above the surface)
protected against 20 joules impact (equivalent to $5.0 kg$ mass dropped from $400 mm$ above the surface)